



VME64, VME64x Terminator **Technical** Data Sheet **RoHS Compliant Parts Available**

Description

This Thevenin termination network provides high performance resistor termination for VME64 and VME64x back planes.

Designed with a ceramic substrate, this device minimizes parasitic capacitance and inductance, a primary cause of reduced system performance. In addition, the BGA package eases touting design, saving the designer many hours of printed circuit layout.

The BGA packaging has been proven to reduce rework and improve reliability

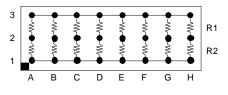
Features

- 8-Bit Termination Network •
- VME64, VME64x Compliant •
- Low Channel Capacitance •
- Laser Trimmed Resistance to ± 1% •
- Slim BGA Package •
- **RoHS Compliant Designs Available**

1 1 00/

Compatible with both lead and lead free processes

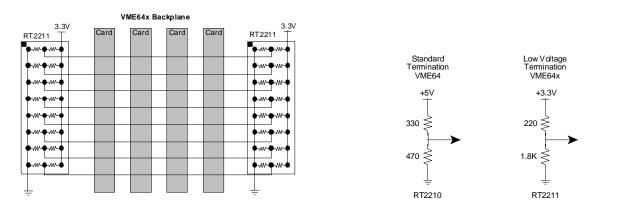
Style G



Electrical Specifications

± 1.0%						
± 200ppm/°C						
-55°C to +125°C						
0.05 Watts at 70°C						
1.0 Watts at 70°C						
Process Requirements:						
Per IPC/JEDEC J-STD-020C						

Typical Applications



Ordering Information

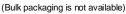
Standard Part No.	R1 Ω	R2 Ω	Array Size	Pitch (mm)	RoHS Part No.
RT1210B7	330	470	3 x 8	1.00	RT2210B7
RT1211B7	220	1800	3 x 8	1.00	RT2211B7

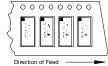
Packaging Information

Suffix	TR7	TR13
Tape Width	24 mm	24mm
Carrier Pitch	8 mm	8 mm
Reel Diameter	7 inch	13 inch
Parts/Reel	1,000	4,000

Part Number Coding 7 inch reel, Add TR7 to part number, example RT2210B7TR7

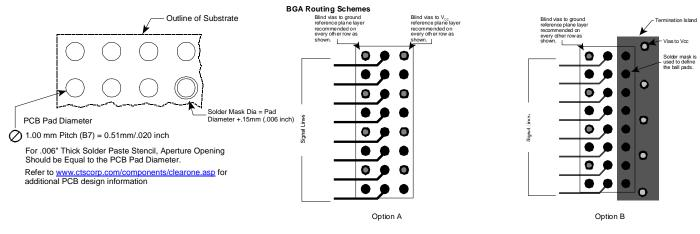
13 inch reel, Add TR13 to part number, example RT2210B7TR13



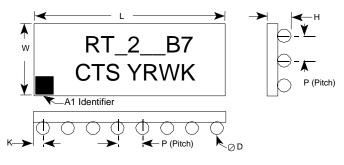




Recommended Land Pattern



Mechanical Diagram



1.0mn	n Pitch	L	W	H	Р	D	К
RT1210B7 mm RT1211B7 RT2210B7 RT2211B7 inch	mm	8.00±0.15	3.00±0.15	1.19±0.15	1.00±0.25	0.64±0.05	0.50±0.25
	inch	.315±.006	.118±.006	.047±.006	.039±.010	.025±.002	.020±.010

Complete ClearONE Product, Processing, and Application Information can be found at the following link:

http://www.ctscorp.com/components/clearone.asp